







#### Data as at 31 October 2017

**Fund Facts Launch Date** 

**Fund Domicile** 

Type of Fund

Base currency

Assets types

Dividend

Listing and Trading

Trailing 12m Div. Yield3

Gross Asset Value	€351.4m
Estimated liabilities	€43.5m
Estimated NAV	€307.9m
Estimated NAV per	€8.42
share	
Outstanding Shares	36.6m
Share Price (Euronext)	€7.34
Share Price (LSE)	€7.40
Tickers	VTA.NA
Tickers	VTA.LN
ISIN	GG00B1GHHH

### **Background and Investment Objective**

AXA Investment Managers Paris ("AXA IM") has been the Investment Manager of Volta Finance Limited ("Volta") since inception. Volta's investment objectives are to preserve capital across the credit cycle and to provide a stable stream of income to its Shareholders through dividends. For this purpose, Volta pursues a multi-asset investment strategy on deals, vehicles and arrangements that provide leveraged exposure to target Underlying Assets (including corporate credit, residential and commercial mortgages, auto and student loans, credit card and lease receivables).

#### **Fund Performance**

78

Dec-2006

Guernsey **AEX** 

Quarterly

8.17%

**EUR** 

Closed-ended

LSF

+1	1.6	%
Annualised	since	incention <sup>1</sup>

15.7% Annualised over 5 years<sup>1</sup>

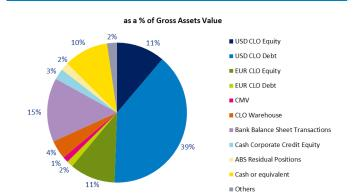
€307.9m

**Estimated NAV as of October 17** 

Returns <sup>2</sup>	Jan	Feb	Mar	Apr	May	Jun	Jul	Aug	Sep	Oct	Nov	Dec	Year
2017	1.3%	0.9%	0.9%	-0.5%	0.6%	0.1%	-0.2%	0.4%	0.6%	1.7%	-	-	5.7%
2016	-4.0%	-2.9%	4.1%	2.0%	1.3%	-0.9%	5.5%	2.8%	1.4%	2.0%	2.7%	1.4%	15.2%
2015	3.7%	1.3%	3.1%	1.7%	1.6%	-0.7%	0.1%	-0.6%	-1.7%	0.1%	1.1%	0.1%	10.0%
2014	2.7%	-1.6%	0.8%	0.7%	1.5%	0.7%	1.3%	1.3%	2.4%	0.4%	1.7%	0.3%	12.4%
2013	3.6%	1.5%	2.5%	0.1%	4.1%	-0.7%	3.1%	2.0%	0.7%	2.4%	2.9%	1.3%	25.3%

<sup>&</sup>lt;sup>1</sup> Share (VTA.NA) performance (annualised figures with dividends re-invested). Source: Bloomberg (TRA Corporate function)

# **Historical Performance** 150 Cumulative Total Return (Gross Dividends) 100 50 -50 -100 2009 2010 2011 2012 2013 Source: Bloomberg (TRA function) as of October 2017



**Asset Breakdown** 

Source: AXA IM, as of October 2017

#### **Monthly Commentary**

In October, Volta's Estimated NAV\* performance was +1.7%.

During the month, Volta purchased two USD BB tranches of CLO for the equivalent of €9.3m with an average projected yield close to 9% under market standard assumptions. One BBB CLO debt tranche was sold for the equivalent of €4.4m with a projected yield close to 4.5%.

The CLO market was again very active with a pursuit of CLO debt spread tightening. As at the end of October, spreads on CLO debt reached post 2008-crisis record lows and were tightening again in November. This is beneficial for the mark-to-market of the existing CLO debt positions of Volta although price appreciation above par is limited due to the callable nature of these instruments. Fundamentally speaking it is highly favourable to CLO equity positions as they are able to lock in a cheaper cost of funding. Volta continue to consider increasing the portion of its investments in CLO equities.

<sup>&</sup>lt;sup>2</sup> Performance of published Estimated NAV (including dividend payments) Credit and ABS

<sup>&</sup>lt;sup>3</sup> Calculated as the most recent annual dividend payments versus the month-end share price (VTA.NA)





## Volta Finance Ltd Monthly Report – October 2017

At the end of October 2017, Volta's Estimated NAV was €307.9m or €8.42 per share. The GAV stood at €351.4m.

In October, mark-to-market variations of Volta's asset classes were: +1.0% for Synthetic Corporate Credit deals; +2.3% for CLO Equity tranches; +0.8% for CLO Debt tranches, 0.0% for Cash Corporate Credit deals; and +0.7% for ABS.

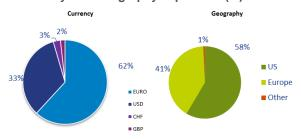
In October, Volta generated the equivalent of €6.2m in interest and coupons net of repo costs (non-euro amounts translated into euro using end-of-month cross currency rates). This brings the total cash amount generated during the last six months in terms of interest and coupons to €16.6m.

Due to the significant amounts received recently, cash holdings or cash equivalent instruments at the end of October are still near 10% of the NAV. It is expected that most of this cash will be deployed in coming weeks.

"It should be noted that approximately 9.8% of Volta's GAV comprises investments in funds for which the relevant NAVs as at the month-end date are normally available only after Volta's NAV has already been published. Volta's policy is to publish its own NAV on as timely a basis as possible in order to provide shareholders with Volta's appropriately up-to-date NAV information. Consequently, such investments in funds are valued using the most recently available NAV for each fund. The most recently available fund NAV was as at 29 September 2017 for 9.8%.

\*\* "Mark-to-market variation" is calculated as the Dietz-performance of the assets in each bucket, taking into account the Mark-to-Market of the assets at month-end, payments received from the assets over the period, and ignoring changes in cross currency rates. Nevertheless, some residue currency effects could impact the aggregate value of the portfolio when aggregating each bucket.

#### **Currency and Geography exposures (%)**



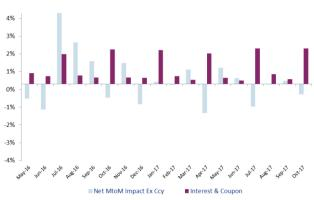
Source: AXA IM, as of October 2017 (% of NAV for ccy / % of GAV for geography)

#### Portfolio Composition by Asset Type

Market Value (€m)		Breakdown (% GAV)			
	240.4	USD CLO Equity	11,2%		
		USD CLO Debt	39,3%		
g o		EUR CLO Equity	10,5%		
CLO	240,4	EUR CLO Debt	1,5%		
		CMV	1,5%		
		CLO Warehouse	4,3%		
Synthetic Corporate Credit	51,9	Synthetic Corporate Credit Equity	0,0%		
Synthetic Corporate Credit		Bank Balance Sheet Transactions	14,8%		
Cash Corporate Credit	8.9	Cash Corporate Credit Equity	2,5%		
cash corporate credit	6,9	Cash Corporate Credit Debt	0,0%		
ABS	14,6	ABS Residual Positions	1,8%		
ABS		ABS Debt	2,3%		
Cash or equivalent	35,7	Cash or equivalent	10,2%		
GAV	351,4				
Liability	(38,8)	Debt from Repurchase Agreement	(11,0)%		
Fees due	(4,7)	Fees due to Investment Manager	(1,3)%		
Estimated NAV	307,9	Per Share			

Source: AXA IM, as of October 2017

### Last Eighteen Months Performance Attribution



Source: AXA IM, as of October 2017

#### **Top 10 Underlying Exposures**

Issuer	%	Bloomberg Industry Group
Altice Financing	0.57%	Telecommunications
TransDigm	0.47%	Aerospace/Defense
First Data Corporation	0.43%	Software
Ziggo	0.42%	Telecommunications
Calpine	0.41%	Utilities

Issuer	%	Bloomberg Industry Group
Asurion	0.40%	Building and Development
Dell International	0.37%	Household Products
Advantage Sales & Marketing	0.36%	Advertising
Ineos Group	0.36%	Chemicals
ION Media Networks	0.33%	Media: Broadcasting & Subscription

Source: Intex, Bloomberg, AXA IM Paris as of October 2017 – unaudited figures - not accounting for unsettled trades Figures expressed in % of the Estimated NAV





# Volta Finance Ltd Monthly Report – October 2017

### **Important Information**

This monthly report is distributed and published by AXA Investment Managers Paris ("AXA IM"), in its capacity as alternative investment fund manager (within the meaning of Directive 2011/61/EU, the "AIFM Directive") of Volta Finance Limited (the "Company") whose portfolio is managed by AXA IM. This monthly report is intended only for the person to whom it has been delivered. By obtaining access to and reviewing this monthly report, you acknowledge and agree to be bound by the following: No part of this document may be reproduced in any manner without the prior written permission of AXA IM. This monthly report does not constitute or form part of any offer or invitation to sell or issue, or any solicitation of any offer to purchase or subscribe for, any shares or other securities of the Company whose portfolio is managed by AXA IM, or securities of any other entity (together, the "Securities"). The Securities described in this monthly report may not be eligible for sale in some states or countries and may not be suitable for all types of investors. Prospective investors are advised to seek expert legal, financial, tax and other professional advice before making any investment decision. Securities in the Company may not be offered or sold directly or indirectly into the United States or to U.S. Persons. Nor shall this monthly report or any part of it nor the fact of its distribution or publication (on the Company's website or otherwise) form the basis of, or be relied on in connection with, any contract or investment decision in relation to the Securities. This monthly report does not constitute a recommendation to buy, sell or hold the Securities. The information contained herein is for information purposes only, does not purport to contain all the information that may be required to evaluate the Company or any other entity or their respective financial positions. This monthly report speaks only as of its date and neither AXA IM nor the Company is under any obligation to update the information contained herein. Certain information and estimates contained herein are originated by or derived from third parties and the accuracy and completeness of such information and estimates has not been verified. It should also be noted that the financial information contained herein has not been audited. No representation or warranty whatsoever, whether express or implied, is given by or on behalf of AXA IM, the Company, their affiliates, or their respective directors, officers or employees or any other person as to (a) the accuracy or completeness of the information or (b) the opinions contained in this monthly report. None of AXA IM, the Company, any of their affiliates, or their respective directors, officers or employees or any other person accepts any liability whatsoever for any such information or opinions. Nothing contained herein shall be relied upon as a promise or representation whether as to past or future performance of the Company, any other entity, any Securities or any asset class in the Company's portfolio. The figures provided that relate to past months or years and past performance cannot be relied on as a guide to future performance or construed as a reliable indicator as to future performance. Throughout this review, the citation of specific trades or strategies is intended to illustrate some of the investment methodologies and philosophies of the Company, as implemented by AXA IM. The historical success or AXA IM's belief in the future success, of any of these trades or strategies is not indicative of, and has no bearing on, future results. No statement in this monthly report is intended to be nor may be construed as a profit forecast and there can be no assurance that the assumptions described herein, the returns and targets (including without limitation target portfolio composition) indicated herein will be achieved. The views and opinions expressed herein include forward-looking statements which may or may not be accurate. Forward-looking statements can be identified by words like "believe", "expect", "anticipate", or similar expressions. You should not place undue reliance on forward-looking statements, which are current as of the date of this report. AXA IM disclaims any obligation to update or alter any forward-looking statements, whether as a result of new information, future events or otherwise. The valuation of financial assets can vary significantly from the prices that the AXA IM could obtain if it sought to liquidate the positions on behalf of the Company due to market conditions and general economic environment. Such valuations do not constitute a fairness or similar opinion and should not be regarded as such. They follow the valuation policy of the Company as adapted from time to time in the best interests of the shareholders, taking into account the conditions of financial markets at that time. Volta qualifies as an alternative investment fund within the meaning of the AIFM Directive and is notified as such under the license held by AXA IM with the Autorité des Marchés Financiers (the "AMF") in France.

Editor: AXA INVESTMENT MANAGERS PARIS, a company incorporated under the laws of France, having its registered office located at Tour Majunga, 6, Place de la Pyramide 92908 Paris – La Défense cedex – France, registered with the Nanterre Trade and Companies Register under number 353 534 506, a Portfolio Management Company, holder of AMF Approval no. GP 92-08, issued on 7 April 1992.

#### Contact:

For the Investment Manager AXA Investment Managers Paris Serge Demay Serge.demay@axa-im.com +33 (0) 1 44 45 84 47

> Company Secretary and Portfolio Administrator Sanne Group (Guernsey) Limited voltafinance@sannegroup.com +44 (0) 1481 739810