Contact on the portfolio composition

Volta Admin Team Voltafinance@sannegroup.com



November Monthly ReportAt 30 November 2015

By obtaining access to and reviewing this monthly report, you acknowledge and agree to be bound by the following:

This monthly report does not constitute or form part of any offer or invitation to sell or issue, or any solicitation of any offer to purchase or subscribe for, any shares or other securities of Volta Finance Limited (the "Company") whose portfolio is managed by AXA Investment Managers Paris (the "Investment Manager"), or securities of any other entity (together, the "Securities"). Nor shall this monthly report or any part of it nor the fact of its distribution or publication (on the Company's website or otherwise) form the basis of, or be relied on in connection with, any contract or investment decision in relation to the Securities. This monthly report does not constitute a recommendation regarding the Securities. The information contained herein is for information purposes only, does not purport to contain all the information that may be required to evaluate the Company or any other entity or their respective financial positions.

This monthly report speaks only as of its date and neither the Company nor the Investment Manager is under any obligation to update the information contained herein. Certain information and estimates contained herein are originated by or derived from third parties and therefore the accuracy and completeness of such information and estimates has not been verified. It should also be noted that the financial information contained herein has not been audited. No representation or warranty whatsoever, whether express or implied, is given by or on behalf of the Company, the Investment Manager, their affiliates, or their respective directors, officers or employees or any other person as to (a) the accuracy or completeness of the information or (b) the opinions contained in this monthly report. None of the Company, the Investment Manager, any of their affiliates, or their respective directors, officers or employees or any other person accepts any liability whatsoever for any such information or opinions. Northing contained herein shall be relied upon as a promise or representation whether as to past or future performance of the Company, any other entity, any Securities or any asset class in the Company's portfolio. No statement in this monthly report is intended to be nor may be construed as a profit forecast and there can be no assurance that the assumptions described herein, the returns and targets (including without limitation target portfolio composition) indicated herein will be achieved.

The valuation of financial assets can vary significantly from the prices that the Company could obtain if it sought to liquidate the positions due to market conditions and general economic environment. Such valuations do not constitute a fairness or similar opinion and should not be regarded as such. They follow the valuation policy of the Company as adapted from time to time in the best interests of the shareholders, taking into account the evolutions and the illiquidity of financial markets.

Comment

Dear Shareholders and Investors,

PERFORMANCE

At the end of November 2015, the Estimated NAV of Volta Finance Limited (the "Company", "Volta Finance" or "Volta") was €296.7m or €8.13 per share, an increase of €0.10 per share, or +1.2%, since the end of October 2015.

The YTD NAV performance for the 2015 calendar year, including the April dividend paid, stood at +10.0% as at the end of November.

The GAV stood at €344.4m at the end of November.

On 14 December 2015, the Company paid a further dividend of 31 cents per share, to shareholders on the register on 4 December 2015. On an exdividend basis, the Estimated NAV at 30 November 2015 would have been €7.82 per share.

Volta's share price has seen some weakness in recent weeks, commencing in late November and continuing into December. At the time of writing, the share price is trading at around a 19% discount to this ex-dividend Estimated NAV. This widening discount probably reflects the recent weakness and stress in the US loan market, the high yield markets and the broader credit markets.

We would note that valuations at the end of November already reflected a significant level of this stress. For example, as at the end of November:

- Volta's USD CLO Equity tranches were priced, on average, at 55.1% of par (significantly below the 75.5% average price recorded at the end of June 2015). These assets were valued at €45.1m at the end of November and generated cash flows of €2.9m in the last 3 months (September/October/November), implying an annualised yield in excess of 26% of the end of November valuation.
- Volta's USD CLO Debt tranches are priced, on average, at 88.5% of par (compared with 95.4% at the end of June 2015).

The view of AXA IM, is that the current stress in the US loan and other credit markets reflects the expectation of an increase in default rates in the US loan market from prevailing levels, which are far below the historical average, to be closer to historical average levels by end 2016 - mid 2017. This potential turn in the credit markets seems to have taken some participants by surprise. However, this has been AXA's central scenario for some time. Accordingly the portfolio has been orientated to retain a significant portion of 1.0 CLO tranches (which have less sensitivity to episodes of stress such as that currently being experienced), to be very selective in our exposure to CLO Equity tranches and to increase the exposure to European assets.

The key question from here is whether this expected increase in default rates is the sign of the turn of the present credit cycle, with broad implications, or the consequence of a few sectorial issues, such as the energy and materials crisis and the difficulties for some retailers to adapt to the on-line consumerism. Our current view is that the latter explanation is the more likely and that current low prices in the US loan market offer good investment opportunities.

Comment (continued)

Although we expect the US loan market to see an increase of default rates to reach, or even slightly exceed, the historical average level by the end of 2017, this should not have, in our present opinion, a significant impact on Volta's expected CLO cash flows.

MARKET REVIEW AND PORTFOLIO ACTIVITY

In November, credit markets were shaky again, with a negative performance of both corporate credit bonds and the US and the European loan markets.

On average during the last 4 months, declines in prices were roughly compensated by cash flows received. This month again, mark-to-market variations* of Volta's asset classes were neither significantly down nor up: -1.4% for Synthetic Corporate Credit deals; -0.9% for CLO Equity tranches; +0.3% for CLO Debt tranches, 0.0% for Cash Corporate Credit deals; and, +0.6% for ABS. During the month, the US Dollar appreciated by 4.2% against the Euro, contributing positively to the overall performance. However, following the recent strength in the Dollar against the Euro we increased our currency hedging and the Company's exposure to the Dollar has been reduced somewhat standing at 36.5% of the Estimated NAV as at the end of November.

In November, Volta received the equivalent of €1.8m in interest and coupons (non-Euro amounts translated into Euro using end-of-month cross currency rates) bringing the total cash amount received in terms of interest and coupons during the last six months to €13.3m. Cash or cash equivalent instruments, at the end of November was at €21.6m. Accounting for the December dividend payment, Volta could be considered as having approximatively €6m available to deploy.

In November Volta did not execute any trades in anticipation of better opportunities in due course. We anticipate that we will continue to sell part of the 1.0 tranches and purchase more recent transactions at deeper discount margins.

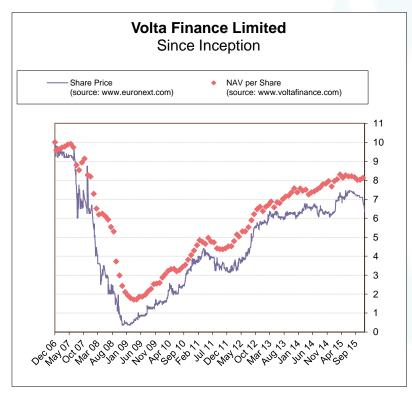
Overall we continue to see opportunities in several structured credit sectors including mezzanine or equity tranches of CLOs, RMBS tranches as well as tranches of Cash or Synthetic Corporate Credit portfolios.

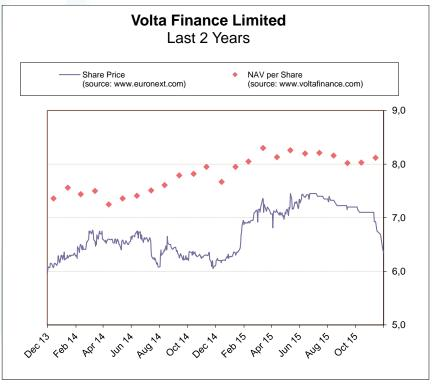
* "Mark-to-market variation" is calculated as the Dietz-performance of the assets in each bucket, taking into account the Mark-to-Market of the assets at month-end, payments received from the assets over the period, and ignoring changes in cross currency rates Nevertheless, some residual currency effects could impact the aggregate value of the portfolio when aggregating each bucket.

Estimated Net Asset Value

	At 30.11.15	At 30.10.15	Note					
Gross Asset Value (GAV – € million)	344.4	338,9	In March 2015 Volta entered into a Repurchase Agreement creating a significant amount of liability. From end of March 2015, GAV is the sum of all assets including cash. The net value of the Company for					
Liabilities (€m)	47,7	45,5	shareholders is given by the Estimated NAV (liabilities are subtracted from GAV)					
Estimated NAV (€m) / per Share (€)	296,7 / 8.13	293.3 / 8.03	36,510,611 outstanding shares					

Estimated NAV and Share Price History



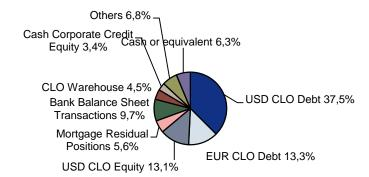


Portfolio Composition

Volta Admin Team voltafinance@sannegroup.com

Market Value (€m)		Breakdown of Gross Asset Value	(% GAV)	Average Price	Nominal Amount*(€m)
CLO	250,1	USD CLO Equity	55%	45,1	
		USD CLO Debt	37,4%	88%	145,8
		EUR CLO Equity	4,4%	79%	30,4
		EUR CLO Debt	13,3%	93%	49,0
		CLO Warehouse	4,5%	not relevant	-
Synthetic	33,3	Synthetic Corporate Credit Equity	0,0%		-
Corporate Credit		Bank Balance Sheet Transactions	96%	34,8	
Cash Corporate 15	15,7	Cash Corporate Credit Equity	3,4%	57,1%	11,9
Credit		Cash Corporate Credit Debt	1,2%	88,4%	4,7
ABS	23,8	Mortgage Residual Positions	5,5%	not relevant	19,1
		ABS Debt	1,4%	not relevant	4,7
Cash or equivalent	21,9	Cash or equivalent	6,4%		21,9
GAV	344,4				367,4
Liability -	42,8	Debt from Repurchase Agreement	-12,4%		
Fees due -	4,9	Fees due to Investment Manager	-1,4%		
Estimated NAV	296,7	Per Share	8,13		
* Nominal amount equal ma	arket value for	_⊤ funds, ABS Residual positions and CLO Equit	y positions, par amou	int for debt assets	

	Currency Exposures	in CCY (m)	% NAV
Euro Assets (EUI	Rm)	113,1	38,1%
Exposure	e to Euro (including USD/Euro hedge)		56,4%
USD Assets (USI	Dm)	169,9	54,3%
	USD Forward Sales	93,0	
	USD Call ** (57% Delta)	63,0	
	Residual exposure to USD (in USDm	112,9	36,1%
GBP Assets (GB	Pm)	10,9	5,2%
CHF Assets (CHF	Fm)	7,5	2,3%
** USD Calls are	purchased to reduce marging calls on	the USD forwa	rd sales



Volta Finance Portfolio Holdings: Complete List

Issuer	% GAV ▼	Main Asset Class	Sub Classificatio n	Description of underlying asset	Manager/Servicer ▼	Principal geographic exposur	ISIN	Arranging Institution	Vintage ▼
CVC Warehouse	4,47	CLO	Warehouse	Broadly syndicated loans	CVC Credit Partners	Europe	na	Credit Suisse	2015
Bank Deleveraging Opportunity Fund	4,32	Synthetic Corporate	Bank Balance Sheet	Majority investment grade corporate credit	Axa Investment Managers Paris	Europe non- UK	FR0011525724	AXA IMP	na
Black Diamond 2013-1 Sub	2,63	CLO	Equity	Broadly syndicated loans	Black Diamond Capital Management	USA	USG11476AB76	Natixis	2013
Acas CLO 2014-1 E - BB Debt	2,49	CLO	Debt	Broadly syndicated loans	ACAM	USA	USG00673AA48	Deutsche Bank	2014
St Bernard Opportunity Fund	2,46	ABS	Debt (Fund)	US Mortgages	Axa Investment Managers Paris	USA	QS0002021030	NA	2008
Wasatch CLO 2006-1 Sub	2,41	CLO	Equity	Broadly syndicated loans	Invesco	USA	USG94608AB57	JP Morgan	2006
Black Diamond 2006 1 E - BB debt	2,29	CLO	Debt	Broadly syndicated loans	Black Diamond Capital Management	USA	XS0282504280	Bear Stearns	2006
TENNENBA UM OPPORTUNITIES FUND V	2,28	Cash Corporate	Equity (Fund)	High yield bonds and loans	Tennenbaum Capital Partners, LLC	USA	TOF5	Wachovia Bank, N.A.	2006
CIFC 2007-3 D - BB Debt	2,25	CLO	Debt	Broadly syndicated loans	CIFC	USA	USG2189NAA93	JP Morgan	2007
ALBA 2006-2 PLC	2,13	ABS	Residual	UK non-conforming RMBS	Oakw ood	United Kinadom	XS0271780651	Credit Suisse	2006
Batallion CLO 2007-1 E - BB debt	2,10	CLO	Debt	Broadly syndicated loans	Brigade Capital Management	USA	USG08889AF79	Deutsche Bank	2007
Oak Hill ECP 2015 -3-sub	2,09	CLO	Equity	Broadly syndicated loans	Oak Hill	Europe Inc- UK	XS1227790844	Goldman Sachs	2015
Adagio III CLO E -BB debt	1,99	CLO	Debt	Broadly syndicated loans	Axa Investment Managers Paris	Europe	XS0262683971	Lehman Brothers	2006
ACAS 2015-2 E - BB debt	1,93	CLO	Debt	Broadly syndicated loans	ACAM	USA	USG0068AAA72	Wellsfargo	2015
Richmond Park CLO D - BB debt	1,90	CLO	Debt	Broadly syndicated loans	GSO Blackstone	Europe	XS1000874302	Citigroup	2013
ALBA 2007-1 PLC	1,90	ABS	Residual	UK non-conforming RMBS	Oakw ood	United Kinadom	XS0301709621	Credit Suisse	2007
Acas CLO 2013-1 E - BB Debt	1,88	CLO	Debt	Broadly syndicated loans	ACAM	USA	USG0067AAA81	Deutsche Bank	2013
CIFC 2007-2 D - BB debt	1,88	CLO	Debt	Broadly syndicated loans	CIFC	USA	USG21899AA00	JP Morgan	2007
CIFC 2006-2 B2L - BB debt	1,83	CLO	Debt	Broadly syndicated loans	CIMC	USA	XS0279835614	Bear Stearns & Co Inc	2006
ICG 2014-2 E	1,73	CLO	Equity	Broadly syndicated loans	ICG Capital	USA	USG47075AA76	Morgan Stanley	2014

Volta Finance Portfolio Holdings: Complete List (ctd.)

Issuer	% GAV ▼	Main Asset Class	Sub Classificatio n	Description of underlying asset	Manager/Servicer ▼	Principal geographic exposur	ISIN	Arranging Institution	Vintage ▼
Black Diamond 2013-1 D - BB debt	1,69	CLO	Debt	Broadly syndicated loans	Black Diamond Capital Management	USA	USG11476AA93	Natixis	2013
Bank Capital Opportunity Fund	1,56	Synthetic Corporate	Bank Balance Sheet	Majority investment grade corporate credit	Axa Investment Managers Paris	Europe non- UK	LU0648070216	AXA IMP	na
KKR 12 E - BB debt	1,47	CLO	Debt	Broadly syndicated loans	KKR Investment Manager	USA	USG5277UAA90	BNP Paribas	2015
Acas CLO 2014-2 E - BB debt	1,46	CLO	Debt	Broadly syndicated loans	ACAM	USA	USG00677AA51	Wellsfargo	2014
Carlyle HY PART IX Sub	1,39	CLO	Equity	Broadly syndicated loans	Carlyle	USA	KYG1908R1048	Lehman Brothers	2006
Elvetia 2	1,36	Synthetic Corporate	Bank Balance Sheet	Majority investment grade corporate credit	Major European Bank	Europe non- UK	XS1249420396	Major European Bank	2015
Golden Tree Loan OPP. 2007-4 Sub	1,28	CLO	Equity	Broadly syndicated loans	Golden Tree	USA	USG39607AC37	Deutsche Bank	2007
Limerock 1 D – BB debt	1,28	CLO	Debt	Broadly syndicated loans	Invesco	USA	US532623AH83	Credit Suisse	2007
ICE 1 Emerg CLO- A3 – AA debt	1,22	Cash Corporate	Debt	Corporate Emerging Debt	ICE Canyon LLC	Other	USG4746PAD09	CitiGroup	2006
Batallion CLO 2007-1 Sub	1,21	CLO	Equity	Broadly syndicated loans	Brigade Capital Management	USA	USG08887AA27	Deutsche Bank	2007
Sands Point 2006-1 Sub	1,16	CLO	Equity	Middle market loans	Guggenheim	USA	USG7800DAA93	Deutsche Bank	2006
ICG 2014-3 D - BB debt	1,13	CLO	Debt	Broadly syndicated loans	ICG Capital	USA	USG47071AA62	Citibank	2015
Jubilee1 D - BBB Debt	1,10	CLO	Debt	Broadly syndicated loans	Alcentra	Europe	XS0292633533	JP Morgan	2007
Arese 2013-6 E - BB debt	1,07	CLO	Debt	Broadly syndicated loans	Arese Europe	Europe	XS0951555530	Credit Suisse	2013
Mountain View X E - BB debt	1,06	CLO	Debt	Broadly syndicated loans	Seix Advisor	USA	USG63005AA37	Morgan Stanley	2015
Oak Hill ECP 2007-2 E - BB debt	1,06	CLO	Debt	Broadly syndicated loans	Oak Hill	Europe	XS0300349379	Deutsche Bank	2007
EuroGalaxy 2013-3 E - BB debt	1,05	CLO	Debt	Broadly syndicated loans	Pinnebridge (aka AIG)	Europe	XS0996455472	Barclays Capital	2013
ICG 2015-2 E - BB debt	1,01	CLO	Debt	Broadly syndicated loans	ICG Capital	USA	USG47091AA43	Morgan Stanley	2015
ACAS 2015-2 Sub	0,99	CLO	Equity	Broadly syndicated loans	ACAM	USA	USG0068AAB55	Wellsfargo	2015
Venture 2007-9 E - BB debt	0,97	CLO	Debt	Broadly syndicated loans	MJX	USA	USG93352AA33	Morgan Stanley	2007

Volta Finance Portfolio Holdings: Complete List (ctd.)

Issuer	% GAV ▼	Main Asset Class	Sub Classificatio n	Description of underlying asset	Manager/Servicer ▼	Principal geographic exposur	ISIN	Arranging Institution	Vintage ▼
Sieera 2006-2 B2L - BB debt	0,96	CLO	Debt	Broadly syndicated loans	Apidos Capital Management	USA	XS0276546065	Bear Stearns	2006
Centurion 2005-10 E - BB debt	0,96	CLO	Debt	Broadly syndicated loans	River Source	USA	US15132PAA12	Morgan Stanley	2005
ACAS 2015-1 E - BB debt	0,93	CLO	Debt	Broadly syndicated loans	ACAM	USA	USG0067UAA46	Deutsche Bank	2015
Dorchester Park 2015-1 Sub	0,92	CLO	Equity	Broadly syndicated loans	GSO Blackstone	USA	USG28175AC40	Deutsche Bank	2015
Dorchester Park 2015-1 F - B Debt	0,90	CLO	Debt	Broadly syndicated loans	GSO Blackstone	USA	USG28175AB66	Deutsche Bank	2015
ARESE 2013-6 - Sub	0,89	CLO	Equity	Broadly syndicated loans	Arese Europe	Europe	XS0951556850	Credit Suisse	2013
Black Diamond 2014-1 D - BB debt	0,89	CLO	Debt	Broadly syndicated loans	Black Diamond Capital Management	USA	USG11496AA73	JP Morgan	2014
Cordatus 2007-1 EBB debt	0,85	CLO	Debt	Broadly syndicated loans	CVC Credit Partners	Europe	XS0304113235	RBS	2007
Start 10	0,84	Synthetic Corporate	Bank Balance Sheet	Majority investment grade corporate credit	Standard Chartered	Other	XS1282736468	Standard Chartered	2015
BlackDiamond 2012-1 D - BB debt	0,84	CLO	Debt	Broadly syndicated loans	Black Diamond Capital Management	USA	USG1146TAA00	Crédit Suisse	2012
Flatiron 2015-1 F - B debt	0,83	CLO	Debt	Broadly syndicated loans	Nylim	USA	USG3554YAB86	Morgan Stanley	2015
CELF 2005-2 D - BBB debt	0,83	CLO	Debt	Broadly syndicated loans	Carlyle Europe	Europe	XS0233121234	JP Morgan	2005
Clock 2013	0,82	Synthetic Corporate	Bank Balance Sheet	Majority investment grade corporate credit	Major European Bank	Europe non- UK	XS0908245037	Major European Bank	2013
ACAS 2012-1 E - BB debt	0,77	CLO	Debt	Broadly syndicated loans	ACAM	USA	USG00669AA28	Deutsche Bank	2012
CARAVELA 3	0,77	Synthetic Corporate	Bank Balance Sheet	SME Loans	European Bank	Europe non- UK	XS0945192762	StormHarbour	2013
Laurelin 2 D1 – BBB debt	0,73	CLO	Debt	Broadly syndicated loans	Golden Tree Asset Management I P	Europe	XS0305010711	Barclays Capital	2007
Adagio III D - BBB debt	0,73	CLO	Debt	Broadly syndicated loans	Axa Investment Managers Paris	Europe	XS0262683203	Lehman Brothers	2006
Carlyle GMSE 2013-1 E - BB debt	0,72	CLO	Debt	Broadly syndicated loans	Carlyle	Europe	XS0941552407	Barclays Capital	2013
Euro Galaxy 2006-1 E – BB debt	0,71	CLO	Debt	Broadly syndicated loans	AIG Global	Europe	US29871UAG31	Morgan Stanley	2006
ACAS 2014-2 Sub	0,61	CLO	Equity	Broadly syndicated loans	ACAM	USA	USG00677AB35	Wellsfargo	2014

Volta Finance Portfolio Holdings: Complete List (ctd.)

Issuer	% GAV ▼	Main Asset Class	Sub Classificatio n	Description of underlying asset	Manager/Servicer	Principal geographic exposur	ISIN	Arranging Institution	Vintage ▼
Crescent Europ. Specially Lending	0,61	Cash Corporate	Equity (Fund)	Loans	Crescent Capital Group	Europe Inc- UK	USG47075AA76	na	na
Cordatus 2014-III - Sub	0,48	CLO	Equity	Broadly syndicated loans	CVC Credit Partners	Europe	XS1052142608	Goldman Sachs	2014
PROMISE MOBILITY 2006-1	0,47	Cash Corporate	Equity	German SME Loans	IKB	Europe non- UK	DE000A0LDYP7	Deutsche Bank	2006
Acas CLO 2013-1 F - B debt	0,45	CLO	Debt	Broadly syndicated loans	ACAM	USA	USG0067AAB64	Deutsche Bank	2013
ACAS 2015-1 F - B debt	0,44	CLO	Debt	Broadly syndicated loans	ACAM	USA	USG0067UAB29	Deutsche Bank	2015
ALBA 2006-1 PLC	0,43	ABS	Residual	UK non-conforming RMBS	Oakw ood	United Kinadom	XS0255043050	Credit Suisse	2006
Apidos 2006-Q E - BB debt	0,41	CLO	Debt	Broadly syndicated loans	Apidos Capital Management	USA	US03761NAA00	Morgan Stanley	2006
Oak Hill ECP 2007-2 Sub	0,41	CLO	Equity	Broadly syndicated loans	Oak Hill	Europe non- UK	XS0300349700	Deutsche Bank	2007
ADAGIO II D1 - BBB debt	0,40	CLO	Debt	Broadly syndicated loans	Axa Investment Managers Paris	Europe	XS0237058424	Merrill Lynch International	2005
Flatiron 2015-1 Sub	0,37	CLO	Equity	Broadly syndicated loans	Nylim	USA	USG3554YAC69	Morgan Stanley	2015
Century 2007-14 C - BBB debt	0,32	CLO	Debt	Broadly syndicated loans	Lightpoint	USA	US15134UAA88	Credit Suisse	2007
Lightpoint Pan European CLO - Sub	0,31	CLO	Equity	Broadly syndicated loans	Neuberger Berman	Europe	XS0282169803	Credit Suisse	2006
Octagon2007-XI D - BB debt	0,20	CLO	Debt	Broadly syndicated loans	Octagon Investment Partners	USA	USG67245AF09	Citigroup / GS	2007
Opera Structured Credit	0,19	CLO	Equity	Broadly syndicated loans	AXA IM Paris	USA	XS0244258272	UBS	2006
Leopard IV E – BB debt	0,18	CLO	Debt	Broadly syndicated loans	M&G Investment Management I td	Europe	XS0251752472	RBS	2006
Black Diamond - 2005-2 E1 - BB debt	0,16	CLO	Debt	Broadly syndicated loans	Black Diamond Capital Management	USA	XS0232465202	Bear Stearns	2005
PRELUDE	0,12	CLO	Equity	Broadly syndicated loans	AXA IM Paris	USA	XS0213954802	Wachovia Bank N.A.	2006
Galaxy 2006-VII - Sub	0,02	CLO	Equity	Broadly syndicated loans	AIG	USA	USG25796AB20	Morgan Stanley	2006
Denali Capital 2005-V - Sub	0,00	CLO	Equity	Broadly syndicated loans	Denali Capital LLC	USA	US24821MAB46	JP Morgan	2005
Northwoods Capital 2007-8 Sub	0,00	CLO	Equity	Broadly syndicated loans	Angelo Gordon	USA	USG6666RAB18	JP Morgan	2007
Lightpoin CLO V - Sub	0,00	CLO	Equity	Broadly syndicated loans	Neuberger Berman	USA	USG5487GAG31	Credit Suisse	2006

About Volta Finance Ltd

Volta Finance Limited is incorporated in Guernsey under The Companies (Guernsey) Law, 2008 (as amended) and listed on Euronext Amsterdam and the London Stock Exchange's Main Market for listed securities. Volta's home member state for the purposes of the EU Transparency Directive is the Netherlands. As such, Volta is subject to regulation and supervision by the AFM, being the regulator for financial markets in the Netherlands.

Volta's investment objectives are to preserve capital and to provide a stable stream of income to its shareholders through dividends. For this purpose, it pursues a multi-asset investment strategy targeting various underlying assets. The assets that the Company may invest in either directly or indirectly include, but are not limited to: corporate credits; sovereign and quasi-sovereign debt; residential mortgage loans; automobile loans. Volta Finance Limited's basic approach to its underlying assets is through vehicles and arrangements that provide leveraged exposure to some of those underlying assets. Volta Finance Limited has appointed AXA Investment Managers Paris, an investment management company with a division specialised in structured credit, for the investment management of all its assets.

Synthetic Corporate Credit

This asset class regroups the Company investments in securities issued by collateralised swap obligations ("CSO") as well as bank balance-sheet transactions. Through this asset class, the Company aim to get an exposure to investment grade, sub-investment grade or unrated credits. The vast majority of these credit exposures are investment grade corporate credit exposures mainly through synthetic arrangements such as Credit Default Swaps ("CDS").

This asset class is split depending on the subordination to default of the securities. The equity positions have no subordination to default but receive a high cash-on cash payment; the debt positions benefit from subordination to default and receive a lower coupon payment.

Through a bank balance-sheet transaction, the Company aim to get an equity or mezzanine exposure to a specific core business of a bank. They are structured through synthetic arrangements, such as CDS, Total Return Swap or Credit Linked Note and are often private transactions.

CLO

This asset class regroups the Company investments in securities issued by actively managed Collateralized Loan Obligations (CLO). This asset class is split based on the risk position within the CLO capital structure (ie between equity and mezzanine debt positions) and on the geographical main exposures of the underlying portfolio (ie US or European senior secured loans).

Cash Corporate Credit

This asset class offers a direct exposure to corporate credit portfolios (either investment grade, high yield or unrated). It currently encompasses an unlevered fund of leverage loans, a small and medium enterprise CLO equity tranche and an emerging market CDO debt tranche offering a cash exposure to a portfolio of mainly emerging market corporates.

ABS

This asset class regroups the Company investments in securities issued by structures for which payments depends on residential mortgage loans. This asset class is split based on the riskiness of the positions (ie between Residual Interest and debt tranches)