MONTHLY REPORT

Volta Finance Ltd

VTA.LN

and ABS

GG00B1GHHH78



Data as at 31 March 2016

Gross Asset Value €319.8m **Estimated liabilities** €42.4m **Estimated NAV** €277.3m Estimated NAV per share €7.59 **Outstanding Shares** 36.5m **Share Price (Euronext)** €6.29 Share Price (LSE) €6.25 VTA.NA **Tickers**

Fund Facts

ISIN

Launch Date Dec-2006 **Fund Domicile** Guernsev **AEX Listing and Trading** LSE Type of Fund Closed-ended Dividend Semi-annual Trailing 12m Div. Yield4 9.9% Base currency **EUR** Corporate Credit Assets types

Background and Investment Objective

AXA Investment Managers Paris ("AXA IM") has been the Investment Manager of Volta Finance Limited ("Volta") since inception. Volta's investment objectives are to preserve capital across the credit cycle and to provide a stable stream of income to its Shareholders through dividends. For this purpose, Volta pursues a multi-asset investment strategy on deals, vehicles and arrangements that provide leveraged exposure to target Underlying Assets (including corporate credit, residential and commercial mortgages, auto and student loans, credit card and lease receivables). Based on this strategy, Volta targets a 9-11% p.a. total return³ over a credit cycle.

Fund Performance

+10.1% Annualised since inception¹

+18.6% Annualised over 5 years¹

+4.2%

€277.3m

Returns**	Jan	Feb	Mar	Apr	May	Jun	Jul	Aug	Sep	Oct	Nov	Dec	Year
2016	-4.0%	-2.9%	4.2%										-2.9%
2015	3.7%	1.3%	3.1%	1.7%	1.6%	-0.7%	0.1%	-0.6%	-1.7%	0.1%	1.1%	0.2%	10.1%
2014	2.7%	-1.6%	0.8%	0.7%	1.5%	0.7%	1.3%	1.3%	2.4%	0.4%	1.7%	0.3%	12.4%
2013	3.6%	1.5%	2.5%	0.1%	4.1%	-0.7%	3.1%	2.0%	0.7%	2.4%	2.9%	1.3%	25.3%
2012	0.2%	6.0%	11.9%	-2.1%	5.4%	0.0%	4.2%	6.7%	5.4%	4.2%	2.0%	0.5%	51.9%

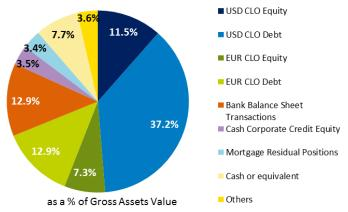
¹ Share (VTA.NA) performance (annualised figures with dividends re-invested). Source: Bloomberg (TRA function)

⁴ Calculated as the two most recent semi-annual dividend payments versus the month-end share price (VTA.NA)



Source: Bloomberg (TRA function) as of March-2016





Source: AXA IM, as of March-2016

Monthly Commentary

March 2016 was marked by a significant rebound in most Equity markets and credit markets, although being still under some pressure. Indeed, the S&P/LSTA price index closed March at 91.51% from 89.44% at the end of February, showing the first significant increase in prices after ten consecutive months in decline.

AXA IM continues to see opportunities in several structured credit sectors including mezzanine and equity tranches of CLOs, RMBS tranches and tranches of Cash Corporate Credit and Synthetic Corporate Credit portfolios.



² Performance of published Estimated NAV

³ The target total return is indicative and provided for information purposes only. No representation is made by AXA IM or Volta that such target return will be achieved. Actual results may vary and the variations may be material

Performance

At the end of March 2016, Volta's Estimated NAV* was €277.3m or €7.59 per share, an increase of €0.30 (or 4.2%) per share from the Estimated NAV as at 29 February 2016. The GAV stood at €319.8m at the end of March 2016.

This positive performance is in line with the recent good performance of credit markets. In March, mark-to-market variations** of Volta's asset classes were: +1.2% for Synthetic Corporate Credit deals; +8.0% for CLO Equity tranches; +6.5% for CLO Debt tranches, +4.3% for Cash Corporate Credit deals; and, +0.3% for ABS.

On 19th of April Volta paid a €31 cents per share dividend corresponding to a 10.1% annualised dividend yield (using the share price at closing the day before the ex-dividend date) or an annualised yield of 8.2% on NAV.

Portfolio Activity

In March the sole warehouse position held by Volta was closed leading to a successful pricing of a new CLO (Cordatus CLO 6). Volta re-invested roughly €8m of the proceeds from its exposure to the warehouse into the equity of this CLO. Volta also purchased two CLO debt positions during the month (one euro BB tranche and one US dollar BBB tranche). In total, Volta invested the equivalent of €16.6m in March with an average projected yield at 11.6% using standard market assumptions.

In March, Volta received the equivalent of €3.9m in interest and coupons (non-euro amounts translated into euro using end-of-month cross currency rates), including €2.4m from the warehouse that closed this month, bringing the total cash amount received in terms of interest and coupons during the last six months to €18.3m.

Portfolio Composition by Asset Type

Market Value (€m)		Breakdown of Gross Asset Val	ue (% GAV)
		USD CLO Equity	11.5%
		USD CLO Debt	37.2%
CLO	220.2	EUR CLO Equity	7.3%
		EUR CLO Debt	12.9%
		CLO Warehouse	0.0%
Synthetic Corporate	41.3	Synthetic Corporate Credit Equity	0.0%
Credit	41.5	Bank Balance Sheet Transactions	12.9%
Cash Corporate Credit	15.1	Cash Corporate Credit Equity	3.5%
Cash Corporate Credit		Cash Corporate Credit Debt	1.2%
ABS	18.5	Mortgage Residual Positions	3.4%
ABS	10.5	ABS Debt	2.4%
Cash or equivalent	24.8	Cash or equivalent	7.7%
GAV	319.8	-	
Liability	(39.6)	Debt from Repurchase Agreement	(12.4)%
Fees due	(2.8)	Fees due to Investment Manager	(0.9)%
Estimated NAV	277.3	Per Share	7.59

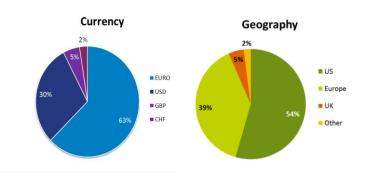
Source: AXA IM, as of March-2016

Top 10 Underlying Exposures

rop to officeritying Exposures						
Issuer	%	Bloomberg Industry Group				
First Data	0.88	Software				
Altice Financing	0.88	Media				
Ineos Group	0.68	Chemicals				
Ziggo	0.63	Telecommunications				
Valeant Pharmaceuticals	0.54	Pharmaceuticals				

Cash or cash equivalent instruments at the end of March totalled €24.8m. After deducting the cash required to meet the dividend payment in April, Volta can be considered as almost fully invested. However, AXA IM expects to continue to rotate the portfolio from its old positions to more recently issued deals in order to increase the projected yield of the portfolio.

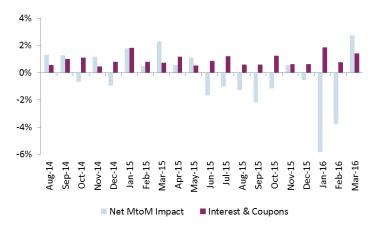
Currency and Geography exposures (%)



Source: AXA IM, as of March-2016 (% of NAV for ccy / % of GAV for geography)

** "Mark-to-market variation" is calculated as the Dietz-performance of the assets in each bucket, taking into account the Mark-to-Market of the assets at month-end, payments received from the assets over the period, and ignoring changes in cross currency rates. Nevertheless, some residual currency effects could impact the aggregate value of the portfolio when aggregating each bucket.

Last Eighteen Months Performance Attribution



Source: AXA IM, as of March-2016

Issuer	%	Bloomberg Industry Group
Community Health Systems	0.53	Healthcare-Services
American Airlines	0.43	Airlines
Charter Communications	0.39	Media
Dell International	0.38	Household Products/Wares
Berry Plastics Group	0.37	Packaging & Containers

Source: Intex, Bloomberg, AXA IM Paris as of March 2016 – unaudited figures - not accounting for unsettled trades nor warehouses. Figures expressed in % of the Estimated NAV

Important Information

* It should be noted that approximately 11.7% of Volta's GAV comprises investments in funds for which the relevant NAVs as at the month-end date are normally available only after Volta's NAV has already been published. Volta's policy is to publish its own NAV on as timely a basis as possible in order to provide shareholders with Volta's appropriately up-to-date NAV information. Consequently, such investments in funds are valued using the most recently available NAV for each fund. As at 31 March 2016, the most recently available fund NAV was as at: 29 February 2016 for 6.5% of Volta's GAV and 31 January 2016 for 5.2% of Volta's GAV.

This monthly report is distributed and published by Volta Finance Limited (the "Company") and is intended only for the person to whom it has been delivered. By obtaining access to and reviewing this monthly report, you acknowledge and agree to be bound by the following: No part of this document may be reproduced in any manner without the prior written permission of the Company. This monthly report does not constitute or form part of any offer or invitation to sell or issue, or any solicitation of any offer to purchase or subscribe for, any shares or other securities of the Company whose portfolio is managed by AXA Investment Managers Paris (the "Investment Manager"), or securities of any other entity (together, the "Securities"). The Securities described in this monthly report may not be eligible for sale in some states or countries and may not be suitable for all types of investors. Prospective investors are advised to seek expert legal, financial, tax and other professional advice before making any investment decision. Securities in the Company may not be offered or sold directly or indirectly into the United States or to U.S. Persons. Nor shall this monthly report or any part of it nor the fact of its distribution or publication (on the Company's website or otherwise) form the basis of, or be relied on in connection with, any contract or investment decision in relation to the Securities. This monthly report does not constitute a recommendation to buy, sell or hold the Securities. The information contained herein is for information purposes only, does not purport to contain all the information that may be required to evaluate the Company or any other entity or their respective financial positions. This monthly report speaks only as of its date and neither the Company nor the Investment Manager is under any obligation to update the information contained herein. Certain information and estimates contained herein are originated by or derived from third parties and the accuracy and completeness of such information and estimates has not been verified. It should also be noted that the financial information contained herein has not been audited. No representation or warranty whatsoever, whether express or implied, is given by or on behalf of the Company, the Investment Manager, their affiliates, or their respective directors, officers or employees or any other person as to (a) the accuracy or completeness of the information or (b) the opinions contained in this monthly report. None of the Company, the Investment Manager, any of their affiliates, or their respective directors, officers or employees or any other person accepts any liability whatsoever for any such information or opinions. Nothing contained herein shall be relied upon as a promise or representation whether as to past or future performance of the Company, any other entity, any Securities or any asset class in the Company's portfolio. No statement in this monthly report is intended to be nor may be construed as a profit forecast and there can be no assurance that the assumptions described herein, the returns and targets (including without limitation target portfolio composition) indicated herein will be achieved. The views and opinions expressed herein include forwardlooking statements which may or may not be accurate. Forward-looking statements can be identified by words like "believe", "expect", "anticipate", or similar expressions. You should not place undue reliance on forward-looking statements, which are current as of the date of this report. We disclaim any obligation to update or alter any forward-looking statements, whether as a result of new information, future events or otherwise. The valuation of financial assets can vary significantly from the prices that the Company could obtain if it sought to liquidate the positions due to market conditions and general economic environment. Such valuations do not constitute a fairness or similar opinion and should not be regarded as such. They follow the valuation policy of the Company as adapted from time to time in the best interests of the shareholders, taking into account the conditions of financial markets at that time.

Volta qualifies as an investment institution within the meaning of the Alternative Investment Fund Managers Directive and is notified as such under the licence held by AXA IM with the Autorité des Marchés Financiers (the "AMF") in France.

Contact:

For the Investment Manager

AXA Investment Managers Paris Serge Demay Serge.demay@axa-im.com +33 (0) 1 44 45 84 47

Company Secretary and Portfolio Administrator

Sanne Group (Guernsey) Limited voltafinance@sannegroup.com +44 (0) 1481 739810