



Volta Finance Ltd

Monthly Report- November 2023



Data as of 30 Nov 2023

Gross Asset Value	€248.7m
NAV	€243.6m
NAV per share	€6.66
Outstanding Shares	36.6m

Share Price (Euronext) €5.14
Share Price (LSE)* €5.05
VTA.NA
Tickers VTA.LN

VTAS.LN ISIN GG00B1GHHH78

Fund Facts

Fund Facts				
Launch Date	Dec-2006			
Fund Domicile	Guernsey			
Listing and Tunding	AEX			
Listing and Trading	LSE			
Type of Fund	Closed-ended			
Dividend	Quarterly			
Dividend Cover ⁴	2.7 times			
Base currency	EUR			
Asset types	Corporate Credit			
Asset types	and ABS			

Background and Investment Objective

AXA Investment Managers Paris ("AXA IM") has been the Investment Manager of Volta Finance Limited ("Volta") since inception. Volta's investment objectives are to preserve capital across the credit cycle and to provide a stable stream of income to its Shareholders through dividends. For this purpose, Volta pursues a multi-asset investment strategy on deals, vehicles and arrangements that provide leveraged exposure to target Underlying Assets (including corporate credit, residential and commercial mortgages, auto and student loans, credit card and lease receivables).

Fund Performance

7.8%	4.0%	1.8%	
Annualised since inception ¹	Annualised over 5 years ¹	1 month ²	

€243.6m

9.9%

NAV as of November 2023

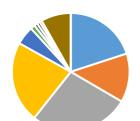
Trailing 12-month Div. Yield³

Returns	Jan	Feb	Mar	Apr	May	Jun	Jul	Aug	Sep	Oct	Nov	Dec	Year
2023	5.5%	1.7%	-1.5%	3.0%	1.9%	0.0%	3.8%	1.3%	1.6%	0.5%	1.8%		21.3%
2022	1.7%	-3.9%	1.5%	2.3%	-11.8%	-4.6%	4.5%	2.8%	-7.2%	-2.6%	6.3%	-0.9%	-12.7%
2021	3.9%	1.0%	1.1%	2.1%	0.4%	2.2%	1.9%	-0.5%	1.9%	1.2%	1.0%	0.3%	17.9%
2020	1.1%	-2.6%	-32.4%	5.7%	4.5%	6.9%	-1.2%	1.9%	4.8%	1.6%	7.2%	4.3%	-5.7%
2019	3.1%	0.4%	0.5%	1.9%	1.4%	-1.0%	0.5%	-1.5%	0.4%	-2.6%	0.4%	3.3%	6.8%
2018	-0.4%	0.7%	-0.2%	0.9%	2.4%	0.2%	0.6%	1.2%	-0.4%	1.3%	-1.4%	-4.8%	0.0%

¹ Share (VTA.NA) performance (annualised figures with dividends re-invested). Source: Bbg (TRA function)

Asset Breakdown

As a % of Gross Assets Value



- USD CLO Equity 20.0%
- USD CLO Debt 13.4%
- EUR CLO Equity 27.3%
- EUR CLO Debt 22.4%
- CMV 5.1%
- CLO Warehouse 1.2%
- Bank Balance Sheet Transactions 0.9%
- Cash Corporate Credit Equity 0.8%
- ABS Residual Positions 0.6%
- Cash or equivalent 8.2%
- Others 0.0%

Top 10 Underlying Exposures

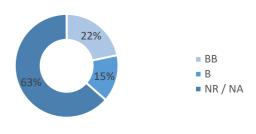
Issuer	%	Bloomberg Industry Group
Altice France SA/France	0.9%	Telecommunications
Virgin Media Secured Finance PLC	0.6%	Media
EG Group Ltd	0.5%	Retail
Nidda Healthcare Holding GmbH	0.5%	Pharmaceuticals
BMC Software Inc	0.5%	Software
Verisure Holding AB	0.5%	Commercial Services
McAfee LLC	0.4%	Computers
Masmovil Holdphone SA	0.4%	Telecommunications
Asurion LLC	0.4%	Insurance
Nouryon Finance BV	0.4%	Chemicals

Source: Intex, Bloomberg, AXA IM Paris as of November 2023 – unaudited figures - not accounting for unsettled trades Figures expressed in % of the NAV

Historical Performance



Portfolio Rating Breakdown



Source: AXA IM, as of November 2023

² Performance of published NAV (including dividend payments).

³ Calculated as the most recent annual dividend payments versus the month-end share price (VTA.NA).

⁴ Calculated as total income divided by the most recent annual dividend payments.





Volta Finance Ltd

Monthly Report- November 2023



Monthly Commentary

Volta Finance posted a positive monthly performance of +1.8% in As of end of November 2023, Volta's NAV was €243.6m, i.e. €6.66 November 2023. This was the fifth positive month in a row and per share. brought the YTD performance of the fund to 21.3%.

From Sovereign debt to Equities, Credit and CLOs the rally experienced in November was extra-ordinary, fueled by better-than expected outcomes in terms of geopolitical risks, company earnings, macroeconomics indicators and central banks guidance. For instance, the VIX Index dropped below 12.5, a level not seen since the pre-pandemic era, while 10-year Treasuries moved from a yield of c. 5% to 4.3%. The Leveraged Loan market benefited indeed from the global rally, the Morningstar US Leverage Loan Index gained c. 60cts and the European one c. 30cts. CLO-wise, it became difficult to find bargains as bonds found strong bids while news that Primary transactions were all over-subscribed kept the positive momentum going. Near-term pipeline dried up and the lack of opportunities to invest before year-end gave legs to the rally into December.

Volta's underlying sub asset classes monthly performances** were as follow: +0.5% for Bank Balance Sheet transactions, +2.4% for CLO Equity tranches, +3.3% for CLO Debt tranches and -0.5% for Cash Corporate Credit and ABS.

In terms of activity, we took advantage of the positive market momentum to realize profits on some of the most seasoned US CLO BB transactions of the fund. We then deployed part of the proceeds in fresh new issue transactions that benefit from higher carry and cleaner collateral portfolios. Our holding in REO (a non-CLO asset) was also sold, leaving the fund 97.5% invested in CLO (excluding cash). Overall, it was a fairly busy trading month for the fund with a total of seven individual trades being implemented (€12m equivalent in total).

Portfolio Composition by Asset Type

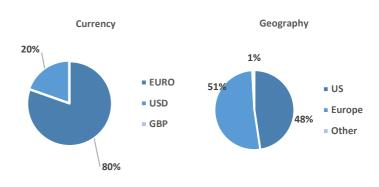
Source: AXA IM, as of November 2023

Market Value	(€m)	Breakdown (% GAV)	
CLO		USD CLO Equity	20.0%
		USD CLO Debt	13.4%
	222.5	EUR CLO Equity	27.3%
	222.5	EUR CLO Debt	22.4%
		CMV	5.1%
		CLO Warehouse	1.2%
		Synthetic Corporate Credit Equity	0.0%
Synthetic Credit	2.2	Synthetic Corporate Credit Debt	0.0%
		Bank Balance Sheet Transactions	0.9%
Cash Corporate	2.0	Cash Corporate Credit Equity	0.8%
Credit	2.0	Cash Corporate Credit Debt	0.0%
ABS	1.6	ABS Residual Positions	0.6%
ADS	1.0	ABS Debt	0.0%
Cash or equivaler	20.4	Cash or equivalent	8.2%
GAV	248.7		
Liability	-	Debt from Repurchase Agreement	0.0%
Fees due	(5.2)	Fees due to Investment Manager	(2.1)%
Estimated NAV	243.6	Per Share	6.66

*It should be noted that approximately 4.83% of Volta's GAV comprises investments for which the relevant NAVs as at the month-end date are normally available only after Volta's NAV has already been published. Volta's policy is to publish its NAV on as timely a basis as possible to provide shareholders with Volta's appropriately up-to-date NAV information. Consequently, such investments are valued using the most recently available NAV for each fund or quoted price for such subordinated notes. The most recently available fund NAV or quoted price was 0.72% as at 14 November 2023, 0.98% as at 31 October, 3.13% as at 30 September 2023.

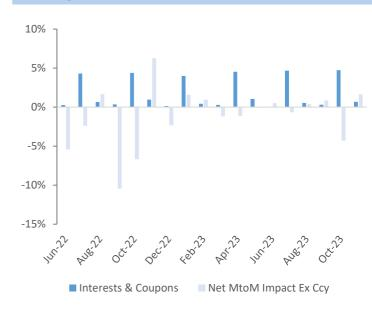
** "performances" of asset classes are calculated as the Dietz-performance of the assets in each bucket, taking into account the Mark-to-Market of the assets at period ends, payments received from the assets over the period, and ignoring changes in cross-currency rates. Nevertheless, some residual currency effects could impact the aggregate value of the portfolio when aggregating each bucket.

Currency and Geography exposures (%)



Source: Intex, Bloomberg, AXA IM Paris as of November 2023 – unaudited figures - not accounting for unsettled trades

Last Eighteen Months Performance Attribution



Source: AXA IM. as of November 2023





Volta Finance Ltd

Monthly Report- November 2023



Important Information

This monthly report is published by AXA Investment Managers Paris ("AXA IM"), in its capacity as alternative investment fund manager (within the meaning of Directive 2011/61/EU, the "AIFM Directive") of Volta Finance Limited (the «Company») whose portfolio is managed by AXA IM. This monthly report is intended only for the person to whom it has been delivered. By obtaining access to and reviewing this monthly report, you acknowledge and agree to be bound by the following: No part of this document may be reproduced in any manner without the prior written permission of AXA IM. This monthly report does not constitute or form part of any offer or invitation to sell or issue, or any solicitation of any offer to purchase or subscribe for, any shares or other securities of the Company whose portfolio is managed by AXA IM, or securities of any other entity (together, the "Securities"). The Securities described in this monthly report may not be eligible for sale in some states or countries and may not be suitable for all types of investors. Prospective investors are advised to seek expert legal, financial, tax and other professional advice before making any investment decision. Securities in the Company may not be offered or sold directly or indirectly into the United States or to U.S. Persons. Nor shall this monthly report or any part of it nor the fact of its distribution or publication (on the Company's website or otherwise) form the basis of, or be relied on in connection with, any contract or investment decision in relation to the Securities. This monthly report does not constitute a recommendation to buy, sell or hold the Securities. The information contained herein is for information purposes only, does not purport to contain all the information that may be required to evaluate the Company or any other entity or their respective financial positions. This monthly report speaks only as of its date and neither AXA IM nor the Company is under any obligation to update the information contained herein. Certain information and estimates contained herein are originated by or derived from third parties and the accu-racy and completeness of such information and estimates has not been verified. It should also be noted that the financial information contained herein has not been audited. No representation or warranty whatsoever, whether express or implied, is given by or on behalf of AXA IM, the Company, their affiliates, or their respective directors, officers or employees or any other person as to (a) the accuracy or completeness of the information or (b) the opinions contained in this monthly report. None of AXA IM, the Company, any of their affiliates, or their respective directors, officers or employees or any other person accepts any liability whatsoever for any such information or opinions. Nothing contained herein shall be relied upon as a promise or representation whether as to past or future performance of the Company, any other entity, any Securities or any asset class in the Company's portfolio. The figures provided that relate to past months or years and past performance cannot be relied on as a guide to future performance or construed as a reliable indicator as to future performance. Throughout this review, the citation of specific trades or strategies is intended to illustrate some of the investment methodologies and philosophies of the Company, as implemented by AXA IM. The historical success or AXA IM's belief in the future success, of any of these trades or strategies is not indicative of, and has no bearing on, future results. No statement in this monthly report is intended to be nor may be construed as a profit forecast and there can be no assurance that the assumptions described herein, the returns and targets (including without limitation target portfolio composition) indicated herein will be achieved. The views and opinions expressed herein include forward-looking statements which may or may not be accurate. Forward-looking statements can be identified by words like "believe", "expect", "anticipate", or similar expressions. You should not place undue reliance on forward-looking statements, which are current as of the date of this report. AXA IM disclaims any obligation to update or alter any forward- looking statements, whether as a result of new information, future events or otherwise. The valuation of financial assets can vary significantly from the prices that the AXA IM could obtain if it sought to liquidate the positions on behalf of the Company due to market conditions and general economic environment. Such valuations do not constitute a fairness or similar opinion and should not be regarded as such. They follow the valuation policy of the Company as adapted from time to time in the best interests of the shareholders, taking into account the conditions of financial markets at that time. Volta qualifies as an alternative investment fund within the meaning of the AIFM Directive and is notified as such under the license held by AXA IM with the Autorité des Marchés Financiers (the "AMF") in France.

Editor: AXA INVESTMENT MANAGERS PARIS, a company incorporated under the laws of France, having its registered office located at Tour Majunga, 6, Place de la Pyramide 92908 Paris – La Défense cedex – France, registered with the Nanterre Trade and Companies Register under number 353 534 506, a Portfolio Management Company, holder of AMF Approval no. GP 92-08, issued on 7 April 1992.

Contact:

For the Investment Manager
AXA Investment Managers Paris
François Touati
Francois.touati@axa-im.com
+33 (0) 1 44 45 80 22

Company Secretary and Administrator BNP Paribas S.A., Guernsey Branch guernsey.bp2s.volta.cosec@bnpparibas.com +44 (0) 1481 750 853