Contact on the portfolio composition Volta Admin Team VoltaAdmin@list.db.com **Volta Finance Limited**

By obtaining access to and reviewing this monthly report, you acknowledge and agree to be bound by the following:

This monthly report does not constitute or form part of any offer or invitation to sell or issue, or any solicitation of any offer to purchase or subscribe for, any shares or other securities of Volta Finance Limited (the "Company") whose portfolio is managed by AXA Investment Managers Paris (the "Investment Manager"), or securities of any other entity (together, the "Securities"). Nor shall this monthly report or any part of it nor the fact of its distribution or publication (on the Company's website or otherwise) form the basis of, or be relied on in connection with, any contract or investment decision in relation to the Securities. This monthly report does not constitute a recommendation regarding the Securities. The information contained herein is for information purposes only, does not purport to contain all the information that may be required to evaluate the Company or any other entity or their respective financial positions.

April Monthly Report

At 30 April 2013

This monthly report speaks only as of its date and neither the Company nor the Investment Manager is under any obligation to update the information contained herein. Certain information and estimates contained herein are originated by or derived from third parties and therefore the accuracy and completeness of such information and estimates has not been verified. It should also be noted that the financial information contained herein has not been audited. No representation or warranty whatsoever, whether express or implied, is given by or on behalf of the Company, the Investment Manager, their affiliates, or their respective directors, officers or employees or any other person as to (a) the accuracy or completeness of the information or (b) the opinions contained in this monthly report. None of the Company, the Investment Manager, any of their affiliates, or their respective directors, officers or employees or any other person accepts any liability whatsoever for any such information or opinions. Nothing contained herein shall be relied upon as a promise or representation whether as to past or future performance of the Company, any other entity, any Securities or any asset class in the Company's portfolio. No statement in this monthly report is intended to be nor may be construed as a profit forecast and there can be no assurance that the assumptions described herein, the returns and targets (including without limitation target portfolio composition) indicated herein will be achieved.

The valuation of financial assets can vary significantly from the prices that the Company could obtain if it sought to liquidate the positions due to market conditions and general economic environment. Such valuations do not constitute a fairness or similar opinion and should not be regarded as such. They follow the valuation policy of the Company as adapted from time to time in the best interests of the shareholders, taking into account the evolutions and the illiquidity of financial markets.

Contact on the portfolio composition

Comment

Volta Admin Team VoltaAdmin@list.db.com

Dear Shareholders and Investors,

At the end of April 2013, the Gross Asset Value* (the "GAV") of Volta Finance Limited (the "Company", "Volta Finance" or "Volta") was €212.7 m or €6.57 per share, an increase of €0.01 (+0.2%) sincethe end of March 2013 GAV after taking into account the 31 cents per share dividend payment that occurred in March.

Year to date 2013 performance is +8.0%.

Note that the Company decided to subtract from the end of April GAV an unsettled amount corresponding to the Investment Manager's Incentive Fees for the semi-annual period ended 31 January 2013: €3.7 million (details can be founded in the Semi-Annual Report and Accounts of the Company published at the end of March). This has been done in order to provide investors with a GAV figure that better reflects the value of assets per share at the end of April 2013.

The April mark-to-market variations** of Volta Finance's asset classes have been: +1.8% for Synthetic Corporate Credit deals, -0.1% for CLO Equity tranches; +1.8% for CLO Debt tranches, +0.3% for Cash Corporate Credit deals and +2.2% for ABS. The very modest increase of the GAV in April relative to the above mark-to-market variations is the consequence of the 2.6% depreciation of the USD during the month.

Volta's assets generated the equivalent of €2.4m cash flows in April 2013 (non-Euro amounts converted to Euro using end-of-month cross currency rates and excluding principal payments from debt assets) bringing the total cash generated during the last six months to €15.6m which can be compared with €16.5m for the previous six-month period ended in October 2012.

In April, the company sold 4 positions (3 CLO debt tranches and one ABS) and purchase one asset (ResLoc 2007-1X E2B, a debt tranche of UK RMBS ABS). The 3 CLO debt tranches were sold due to the tightening of their respective discount margin. Considering the latest tightening of discount margins in the CLO area, further sales can be expected in the coming months in order to rotate the portfolio on higher yielding assets.

At the end of April, taking into account the coming settlement of the incentive fees to the Investment Manager, Volta held €0.8m in cash, including €0.3m in relation with the Liquidity Enhancement Contract and €0.5m received in relation with its currency hedge positions. Considering the recent capital raise and the pace at which cash flows are generated Volta could be considered as having roughly €16m available to invest.

MARKET ENVIRONMENT

In March 2013, credit markets were positive in Europe and in the US. The 5 year iTraxx European Main index and 5 year iTraxx European Crossover Index (series 19) spreads went respectively, from 126 and 486 bps at the end of March 2013 to 98 and 396 bps at the end of April 2013. During the same period, credit spreads in the US, as illustrated by the 5y CDX main index (series 20), tightened from 91 to 75 bps. According to the CSFB Leverage Loan Index, the average price for USA liquid first lien loans increased from 98.14% at the end of March 2013 to 98.43% at the end of April 2013. It was almost similar in Europe: the price of the S&P European Leveraged Loan Index went from 92.28% to 92.81% at the end of April 2013.***

Contact on the portfolio composition

Comment (continued)

Volta Admin Team VoltaAdmin@list.db.com

VOLTA FINANCE PORTFOLIO

In April 2013, no particular event materially affected the situation of the Synthetic Corporate Credit deals. However, the first loss positions in this bucket (ARIA III and the residual positions in JAZZ III) remain highly sensitive to any new credit event.

Regarding the Cash Corporate Credit Deals, no particular event or information materially affected the situation of the positions in this bucket during the month.

Regarding the Company's investments in Equity or Debt tranches of CLOs, in April 2013, no particular event materially affected the situation of the positions in this bucket. All the positions are currently paying their coupons.

Regarding the Company's ABS investments, no particular event materially affected the situation or the value of the positions in this bucket during the month.

The Company considers that opportunities could arise in several structured credit sectors in the current market environment. Amongst others, mezzanine or equity tranches of CLOs as well as tranches of Cash or Synthetic Corporate Credit portfolios could be considered for investment. Potential investments could be done depending on the pace at which market opportunities could be seized and cash is available. Depending on market opportunities, the Company may aim to take advantage of the current volatility in prices to sell some assets in order to reinvest the sale proceeds on assets representing, at the time of purchase, those which the Company considers a better opportunity.

^{*} GAV: In order to give a better indication of the value of assets for shareholders the GAV has been diminished by Management and Incentive Fees due for the financial period recently closed but not yet settled at the end of the reported period

^{** &}quot;Mark-to-market variation" is calculated as the Dietz-performance of the assets in each bucket, taking into account the Mark-to-Market of the assets at month-end, payments received from the assets over the period, and ignoring changes in cross currency rates Nevertheless, some residual currency effects could impact the aggregate value of the portfolio when aggregating each bucket.

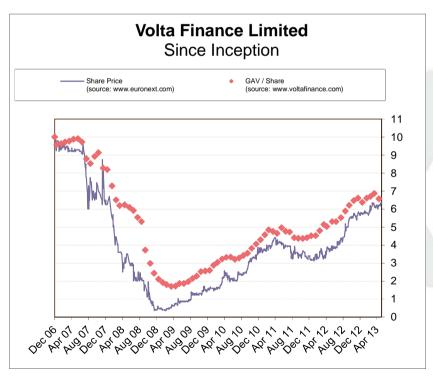
^{***} Index data source: Markit, Bloomberg.

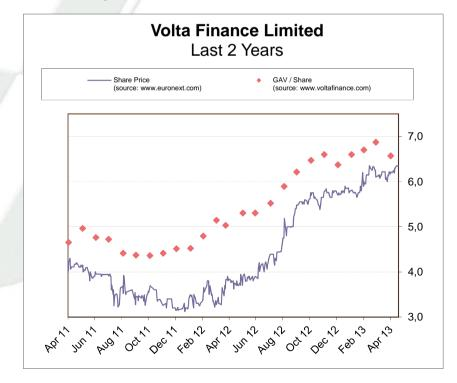
Gross Asset Value

Volta Admin Team VoltaAdmin@list.db.com

	At 30.04.13	At 29.03.13	Note
Gross Asset Value (GAV – € million)	212,7	221.1	
GAV per Share (€)	6.57	6.87	32 359 991 outstanding shares

GAV and Share Price History





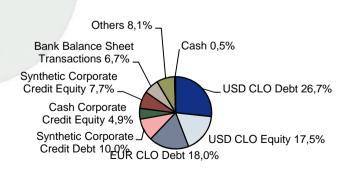
Portfolio Composition

Volta Admin Team VoltaAdmin@list.db.com

	Marke	t Value (€m or %)		Average Price	Nominal Amount*(€m)
CLO	135,3	USD CLO Equity	17,5%	84%	44,4
CLO		USD CLO Debt	26,7%	88%	64,1
		EUR CLO Equity	1,5%	35%	4,8
		EUR CLO Debt	18,0%	70%	54,7
Synthetic Corporate	52,0	Synthetic Corporate Credit Equity	7,7%	43%	18,7
Credit		Synthetic Corporate Credit Debt	10,0%	91%	23,3
		Bank Balance Sheet Transaction	6,7%	110%	13,0
Cash Corporate	13,7	Cash Corporate Credit Equity	4,9%	60,4%	14,0
Credit		Cash Corporate Credit Debt	1,6%	88,9%	3,8
ADC	10,7	Mortgage Residual Positions	3,4%	not relevant	8,2
ABS		ABS Debt	1,6%	not relevant	4,1
Cash	1,0	Cash	0,5%	9	1,0
	212,7		100,0%		254,1
Per Share	6,57			Per Share	7,85

^{*}Nominal amount equal market value for funds, market value for ABS Residual positions, par amount for debt assets and remaining principal amount for Equity positions (see details in latest semi-annual or annual report)

Currency Exposures Euro Assets (EURm) 74,5 USD Assets (USDm) 171,0 USD Forward Sales 67,5 USD Call ** (38,5% Delta) 60 Residual exposure to USD (in USDm) 126,6 GBP Assets (GBPm) 5,3 CHF Assets (CHFm) 2,5 ** USD Calls are purchased to reduce marging calls on the USD forward sales



Volta Finance Portfolio Holdings: Complete List

Volta Admin Team VoltaAdmin@list.db.com

Issuer	% GAV	Main Asset	Sub Classificati 🔻	Description of underlying asset	M anager/Servicer	Principal geographical	ISIN	Arranging Institution
ARIA CDO III (tranche 0%3%)	5,06	Synthetic Corporate Credit	Equity	Majority investment grade	Axa Investment Managers Paris	exposure USA	XS0375442307	JP Morgan
JAZZ III CDO – AB - Junio r AAA debt	4,91	Synthetic Corporate Credit	Debt	Majority investment grade corporate credit	Axa Investment Managers Paris	USA	US47215CAB19	M errill Lynch International
TENNENBAUM OPPORTUNITIES FUND V	3,87	Cash Corporate Credit	Equity (Fund)	High yield bonds and loans	Tennenbaum Capital Partners, LLC	USA	NA	Wachovia Bank, N.A.
NORTHWOODS CAPITAL LIMITED	3,75	CLO	Equity	Broadly syndicated loans	Angelo Gordon	USA	USG6666RAB18	JP Morgan
BATALLION CLO LTD – E - BB debt	2,64	CLO	Debt	B roadly syndicated loans	Brigade Capital Management	USA	USG08889AF79	Deutsche Bank
WA SATCH CLO LTD	2,62	CLO	Equity	Broadly syndicated loans	Invesco	USA	USG94608AB57	JP Morgan
ADAGIO III CLO – E -BB debt	2,60	CLO	Debt	B roadly syndicated loans	Axa Investment Managers Paris	Europe non-UK	XS0262683971	Lehman Brothers
GOLDEN TREE LOAN OPPORTUNITIES	2,55	CLO	Equity	Broadly syndicated loans	Golden Tree	USA	USG39607AC37	Deutsche Bank
Bank Capital Opportunity Fund	2,52	Synthetic Corporate Credit	Bank Balance Sheet	M ajority investment grade corporate credit	Axa Investment M anagers P aris	Europe non-UK	LU0648070216	AXA IMP
BATALLION CLO LT- EQUITY	2,33	CLO	Equity	Broadly syndicated loans	Brigade Capital Management	USA	USG08887AA27	Deutsche Bank
CARLYLE HY PART IX	2,23	CLO	Equity	Broadly syndicated loans	Carlyle	USA	KYG1908R1048	Lehman Brothers
Cadenza	2,08	Synthetic Corporate Credit	Debt	Majority investment grade corporate credit	Axa Investment M anagers Paris	Europe non-UK	XS0672066908	UBS
M CDONNELL LOAN OP PORTUNITY LTD	1,94	CLO	Debt	Broadly syndicated loans	M cDonnell Investment Mgt LLC	USA	USG6016M A A 11	Deutsche Bank
Aquarius	1,89	Synthetic Corporate Credit	Bank Balance Sheet	Majority investment grade corporate credit	M ajo r Euro pean Bank	USA	XS0870021366	Major European Bank
CHEYNE CREDIT OPP.DO – BBB debt	1,89	CLO	Debt	Broadly syndicated loans	Nomura	Europe non-UK	XS0243225728	Cheyne Capital Management Ltd
Madison Park Funding E - BB debt	1,67	CLO	Debt	Broadly syndicated loans	Credit Suisse Alternative Capital	USA	USG5744QAA34	M errill Lynch
OAK HILL EUROPEAN CREDIT PARTNERS PLC	1,65	CLO	Debt	Broadly syndicated loans	Oak Hill	Europe non-UK	XS0300349379	Deutsche Bank
Acas CLO 2013-1 - E - BB Debt	1,62	CLO	Debt	Broadly syndicated loans	ACAM	USA	USG0067AAA81	Deutsche Bank
ICE 1Emerg CLO- A3 – AA Debt	1,59	Cash Corporate Credit	Debt	Corporate Emerging Debt	ICE Canyon LLC	Other	USG4746PAD09	CitiGroup
JAZZ III CDO (IRELAND) P.L.C.	1,57	Synthetic Corporate Credit	Equity	M ajority investment grade corporate credit	Axa Investment Managers Paris	USA	XS0263617374 / XS0263615675	M errill Lynch International
BallyRock 2006-1X - D - BBB Debt	1,56	CLO	Debt	Broadly syndicated loans	Ballyrock	USA	USG0717JAD75	Goldman Sachs

Volta Finance Portfolio Holdings: Complete List (ctd.) Contact on the portfolio composition Volta Admin Team

Issuer	% GAV	Main Asset Class	Sub Classificati	Description of underlying asset	M anager/Servicer	Principal geographical exposure	ISIN	Arranging Institution
Skellig Rock 2006 1X - C - A Debt	1,54	CLO	Debt	Broadly syndicated loans	GSO Blackstone	Europe non-UK	XS0273474444	JP Morgan
Limerock 1A – D –BB Debt	1,48	CLO	Debt	Broadly syndicated loans	Invesco	USA	US532623AH83	Credit Suisse
SANDS POINT FUNDING LTD	1,44	CLO	Equity	Middle market loans	Guggenheim	USA	USG7800DAA93	Deutsche Bank
Dryden XVII - Junio r AAA Debt	1,39	Synthetic Corporate Credit	Debt	M ajority investment grade corporate credit	Prudential IM	USA	USG7546RAP40	UBS
Regatta Funding 2007-1X - B1L - BBB Debt	1,39	CLO	Debt	Broadly syndicated loans	Citi Capital Advisor	USA	USG7476XAF71	Bear Stearns
ALBA 2007-1PLC	1,35	ABS	Residual	UK non-conforming RMBS	Oakwood	United Kingdom	XS0301709621	Credit Suisse
BATALLION CLO LTD - D - BBB debt	1,33	CLO	Debt	Broadly syndicated loans	B rigade Capital M anagement	USA	US071322A E14	Deutsche Bank
LightPoint CLO V - C - BBB Debt	1,31	CLO	Debt	Broadly syndicated loans	Neuberger Berman	USA	USG5487GAD00	Credit Suisse
Centurio n 10 – E - BB debt	1,21	CLO	Debt	Broadly syndicated loans	River Source Investments LLC	USA	US15132PAA12	Morgan Stanley
BlackDiamond 2012 - D - BB Debt	1,19	CLO	Debt	Broadly syndicated loans	Black Diamond Capital Management LLC	USA	USG1146TAA00	Crédit Suisse
Clock 2013	1,17	Synthetic Corporate Credit	Bank Balance Sheet	M ajority investment grade corporate credit	Major European Bank	Europe non-UK	XS0908245037	Major European Bank
PGAEA 2007 - 1A - AAA Debt	1,17	ABS	Debt	Euro pean ABS	Investec	Europe non-UK	XS0287257280	Bear Stearns
Alpine-Taurus	1,13	Synthetic Corporate Credit	Bank Balance Sheet	Majority investment grade corporate credit	Major European Bank	Europe non-UK	XS0791159758	Major European Bank
SIERA 2006-2X - B2L - BB Debt	1,12	CLO	Debt	Broadly syndicated loans	A pido s Capital M anagement	USA	XS0276546065	Bear Stearns
ORYX 1X – D – BBB debt	1,11	CLO	Debt	Broadly syndicated loans	AXA IM	Europe non-UK	XS0230415373	UBS
DUANE STREET CLO – D1- BBB debt	1,10	CLO	Debt	Broadly syndicated loans	Citi Capital Advisor	USA	US26358BAL27	Morgan Stanley
Cheyne TRCF 1Share	1,09	Synthetic Corporate Credit	Equity	M ajority investment grade corporate credit	Cheyne Capital Management	USA	KYG2101X1951	Credit Suisse
ACAS C 2012 1X - E - BB Debt	1,06	CLO	Debt	Broadly syndicated loans	ACAM	USA	USG00669AA28	Deutsche Bank
Corsair 06/30/2014	1,03	Synthetic Corporate Credit	Debt	Majority investment grade corporate credit	JP Morgan	USA	XS0280348573	JP Morgan
PROMISE MOBILITY 2006-1	1,00	Cash Corporate Credit	Equity	German SM E Loans	IKB	Europe non-UK	NA	Deutsche Bank
ADAGIO III-X - D - BBB debt	1,00	CLO	Debt	Broadly syndicated loans	Axa Investment Managers Paris	Europe non-UK	XS0262683203	Lehman Brothers

Volta Finance Portfolio Holdings: Complete List (ctd.) Contact on the portfolio composition Volta Admin Team

VoltaAdmin@list.db.com

Issuer	% GAV	Main Asset Class	Sub Classificati	Description of underlying asset	M anager/Servicer	Principal geographical exposure	ISIN	Arranging Institution
LAURELIN – D1– BBB debt	1,00	CLO	Debt	Broadly syndicated loans	Golden Tree Asset Management LP	Europe non-UK	XS0305010711	Barclays Capital
LIGHTPOINT CLO V, LTD	0,96	CLO	Equity	Broadly syndicated loans	Neuberger Berman	USA	USG5487GA G31	Credit Suisse
Tara Hill 1X - III - BBB Debt	0,95	CLO	Debt	Broadly syndicated loans	GSO Blackstone	Europe non-UK	XS0122499931	Morgan Stanley
ALBA 2006-2 PLC	0,95	ABS	Residual	UK non-conforming RMBS	Oakwood	United Kingdom	XS0271780651	Credit Suisse
EURO GALAXY CLO BV – E – BB debt	0,92	CLO	Debt	Broadly syndicated loans	AIG Global Investments	Europe non-UK	US29871UA G31	Morgan Stanley
Harvest IV – C - A debt	0,90	CLO	Debt	Broadly syndicated loans	3i Debt Management	Europe non-UK	XS0189775249	M errill Lynch
Black Diamond 2006 1X - E - BB Debt	0,86	CLO	Debt	Broadly syndicated loans	Black Diamond Capital Management LLC	USA	XS0282504280	Bear Stearns
H1776 CLO – D - BBB debt	0,83	CLO	Debt	Broadly syndicated loans	W.R.Huff Asset Management	USA	US81806PAE07	Deutsche Bank
ADAGIO III CLO – C - A debt	0,78	CLO	Debt	Broadly syndicated loans	Axa Investment M anagers Paris	Europe non-UK	XS0262682148	Lehman Brothers
OAK HILL EUROPEAN CREDIT PARTNERS PLC	0,78	CLO	Equity	Broadly syndicated loans	Oak Hill	Europe non-UK	XS0300349700	Deutsche Bank
LFE IV – S4 – BBB-Debt	0,77	CLO	Debt	Broadly syndicated loans	BNP Paribas	Europe non-UK	XS0269248398	BNP Paribas
GALAXY VII CLO LTD	0,73	CLO	Equity	Broadly syndicated loans	AIG	USA	USG25796AB20	Morgan Stanley
PRELUDE	0,71	CLO	Equity	Broadly syndicated loans	AXA IM Paris	USA	XS0213954802	Wachovia Bank N.A.
Clare Island 1X IV - B - BB debt	0,69	CLO	Debt	Broadly syndicated loans	GSO Blackstone	Europe non-UK	XS0143896875	Morgan Stanley
LIGHTPOINT PAN EUROPEAN CLO PLC	0,69	CLO	Equity	Broadly syndicated loans	Neuberger Berman	Europe	XS0282169803	Credit Suisse
Duane Street 2006-3X - E - BB	0,67	CLO	Debt	Broadly syndicated loans	Citi Capital Advisor	USA	USG29281AA33	Morgan Stanley
A cas CLO 2013-1 - F - B Debt	0,64	CLO	Debt	Broadly syndicated loans	ACAM	USA	USG0067AAB64	Deutsche Bank
CLOM L 2007-1X - D - BBB Debt	0,63	CLO	Debt,	Broadly syndicated loans	Denali Capital LLC	USA	USG60283AK75	M errill Lynch
ALPSTAR CLO 2 PLC – E - BB debt	0,62	CLO	Debt	Broadly syndicated loans	Alpstar Management	Europe non-UK	XS0291723079	Bank of America
RLOC 2007-1X E2B - BB debt	0,57	ABS	Debt	UK non-conforming RMBS	GMAC	United Kingdom	XS0300477535	Morgan Stanley
GALAXY VIII CLO LTD – E – BB Debt	0,57	CLO	Debt	Broadly syndicated loans	AIG	USA	US36317KA A51	Morgan Stanley

Volta Finance Portfolio Holdings: Complete List (ctd.) Contact on the portfolio composition Volta Admin Team

VoltaAdmin@list.db.com

Issuer	% GAV	Main Asset Class	Sub Classificati ▼	Description of underlying asset	M anager/Servicer	Principal geographical exposure	ISIN	Arranging Institution
ADAGIO II CLO – D1- BBB debt	0,51	CLO	Debt	Broadly syndicated loans	Axa Investment Managers Paris	Europe non-UK	XS0237058424	M errill Lynch International
Apidos CDO - E - BB Debt	0,49	CLO	Debt	Broadly syndicated loans	A pido s Capital M anagement	USA	US03761NAA00	Morgan Stanley
Tara Hill 1X - IV - BB- Debt	0,46	CLO	Debt	Broadly syndicated loans	A IB Capital Markets plc	Europe non-UK	XS0122500027	Morgan Stanley
St Bernard Opportunity Fund	0,43	ABS	Debt (Fund)	US Mortgages	Axa Investment Managers Paris	USA	QS0002021030	NA
JAZZ III CDO (IRELAND) P.L.C. – CA - A debt	0,42	Synthetic Corporate Credit	Debt	Majority investment grade corporate credit	AXA Investment Managers Paris	USA	XS0262646697	M errill Lynch International
Regent Park 1X - E - BB	0,40	CLO	Debt	Broadly syndicated loans	GSO Blackstone	Europe non-UK	XS0268111126	JP Morgan
Century CDO 2007 – C - BBB Debt	0,40	CLO	Debt	Broadly syndicated loans	Lightpoint	USA	US15134UAA88	Credit Suisse
ALBA 2006-1PLC	0,40	ABS	Residual	UK non-conforming RMBS	Oakwood	United Kingdom	XS0255043050	Credit Suisse
Black Rock SISC 2004-1A - D1- BB	0,26	CLO	Debt	Broadly syndicated loans	BlackRock	USA	US09249DAA19	JP Morgan
Octagon IP XI – D - BB debt	0,25	CLO	Debt	Broadly syndicated loans	Octagon Investment Partners	USA	USG67245AF09	Citigro up / GS
COLTS 2007 1- D - BBB Debt	0,24	CLO	Debt	Middle Market loans	A res Management	USA	USG23108AD83	Wachovia Bank N.A.
Leo pard CLO BV – BB Debt	0,20	CLO	Debt	Broadly syndicated loans	M &G Investment M anagement Ltd	Europe non-UK	XS0251752472	RBS
BLACK DIAMOND CLO LTD - 2005-2X E1	0,20	CLO	Debt	Broadly syndicated loans	Black Diamond Capital Management LLC	USA	XS0232465202	Bear Stearns
Start 2010-6X A	0,19	Synthetic Corporate Credit	Debt	M ajority investment grade corporate credit	Standard Chartered	USA	XS0562803758	Standard Chartered
Denali Capital V	0,17	CLO	Equity	Broadly syndicated loans	Denali Capital LLC	USA	US24821M A B 46	JP Morgan
EUROSAIL 2006-1PLC	0,16	ABS	Residual	UK non-conforming RMBS	SPML	United Kingdom	XS0254441081	Lehman Brothers
NEWGATE FUNDING PLC 2006-2	0,00	ABS	Residual	UK non-conforming RMBS	Mortgage Plc	United Kingdom	XS0259286101	M errill Lynch International

Contact on the portfolio composition

About Volta Finance Ltd

Volta Admin Team VoltaAdmin@list.db.com

Volta Finance Limited is incorporated in Guernsey under the Companies (Guernsey) Laws, 1994 to 1996 (as amended) and listed on Euronext Amsterdam. Its investment objectives are to preserve capital and to provide a stable stream of income to its shareholders through dividends. For this purpose, it pursues a multi-asset investment strategy targeting various underlying assets. The assets that the Company may invest in either directly or indirectly include, but are not limited to: corporate credits; sovereign and quasi-sovereign debt; residential mortgage loans; automobile loans. Volta Finance Limited's basic approach to its underlying assets is through vehicles and arrangements that provide leveraged exposure to some of those underlying assets.

Volta Finance Limited has appointed AXA Investment Managers Paris, an investment management company with a division specialised in structured credit, for the investment management of all its assets.

Synthetic Corporate Credit

This asset class regroups the Company investments in securities issued by collateralised swap obligations ("CSO") as well as bank balance-sheet transactions. Through this asset class, the Company aim to get an exposure to investment grade, sub-investment grade or unrated credits. The vast majority of these credit exposures are investment grade corporate credit exposures mainly through synthetic arrangements such as Credit Default Swaps ("CDS").

This asset class is split depending on the subordination to default of the securities. The equity positions have no subordination to default but receive a high cash-on cash payment; the debt positions benefit from subordination to default and receive a lower coupon payment.

Through a bank balance-sheet transaction, the Company aim to get an equity or mezzanine exposure to a specific core business of a bank. They are structured through synthetic arrangements, such as CDS, Total Return Swap or Credit Linked Note and are often private transactions.

CLO

This asset class regroups the Company investments in securities issued by actively managed Collateralized Loan Obligations (CLO). This asset class is split based on the risk position within the CLO capital structure (ie between equity and mezzanine debt positions) and on the geographical main exposures of the underlying portfolio (ie US or European senior secured loans).

Cash Corporate Credit

This asset class offers a direct exposure to corporate credit portfolios (either investment grade, high yield or unrated). It currently encompasses an unlevered fund of leverage loans, a small and medium enterprise CLO equity tranche and an emerging market CDO debt tranche offering a cash exposure to a portfolio of mainly emerging market corporates.

ABS

This asset class regroups the Company investments in securities issued by structures for which payments depends on residential mortgage loans. This asset class is split based on the riskiness of the positions (ie between Residual Interest and debt tranches)